
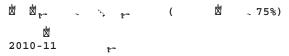
8	ă ă	# .p.	۴	*	
4	2011				

1 5

201

* - - (Ž27 01051) - - (ŽŽ_r)





P	بر بار	ч	مېر ه		*
X		X	* -t*	۶	

2011

* - - (🖄 🖄 - - (🖄 🖄 -)

菌___/(菌__5%)

2010-11	× 1	670	*	585	*	623	*	17
		677	*	51	*	628	*	185
×.		8	8%	8	> %	8	8	7%
	8	100%	*	87%	*	3%	*	27%
200 -10	ă ^r	688	*	55	*	653	*	184
•		68	*	605	*	663	*	187

68 * 605 * 663 * × × × 8% * 8%

لأ م م م م م (لأ م 5%)

3 5

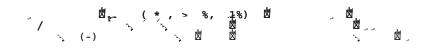
8%

2011 7 - - (図図₁)

2011-12 , p d p d p d r .

200 -10 (🖄 ~ 0%)

*	⊠ ∼ ¤,. ⊠_ %	10 ,1 4 118, 38 1.8% 100%	,755 10,5 8 2.0% %	6,287 104,854 1.8% 88%	14 0 83. % 1%	102,158 X 1.8% 4%	1 ,486 8 .7% 18%	2 ,847 3 43 4.0% 27%
*	2008-0 國 平 國法	118,05 128,856 1.6%	11,773 12,854 1.6%	102, 5 112,1 8 1.8%	1,752 2,120 82.6%	10 ,348 11 ,362 1.6%	18,651 20, 43 8 .1%	37,587 40 7 3.8%
*	200 2010	0.2	0.4	0.0	1.3	0.2	0.6	0.2





* - - (227 01051) - (🖄 🖄 _r...)

