2020-21 Texas Academic Performance Report (TAPR)

District Name: AUSTIN ISD

Campus Name: LAMAR M S

Campus Number: 227901045

2021 Accountability Rating: Not Rated: Declared State of Disaster

This page is intentionally blank.

Texas Education Agency 2020-21 Bilingual Education/English as a Second Language (Current EB Students/EL) (TAPR) LAMAR M S (227901045) - AUSTIN ISD - TRAVIS COUNTY

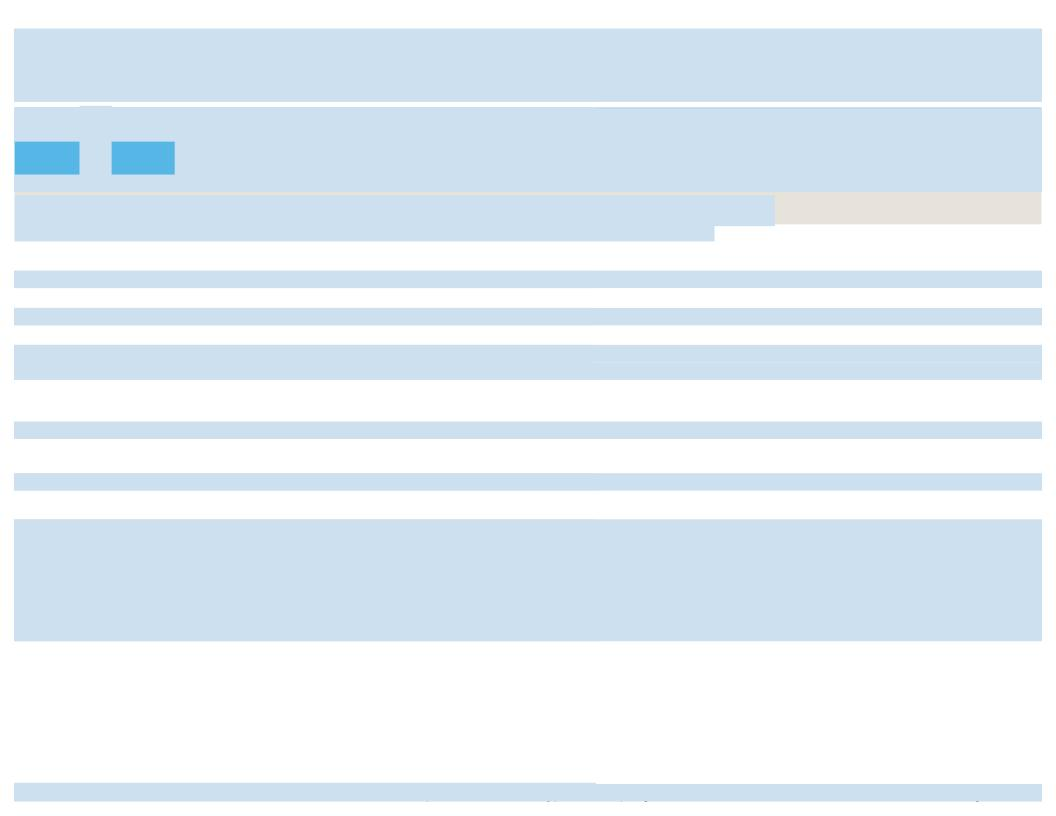
Due to the cancellation of spring 2020 STAAR, 2021 and 2019 STAAR data are shown.

| School Year State District | |
|----------------------------|-----------------------|
| School Year State District | |
| Teal State District | School State District |
| | Year State District |
| | |
| | |
| | |
| | |
| | |
| | |
| | |
| | |
| | |
| | |
| | |
| | |
| | |
| | |
| | |
| | |
| | |
| | |
| | |
| | |
| | |
| | |
| | |
| | |
| | |
| | |
| | |
| | |
| | |

Texas Education Agency 2020-21 Bilingual Education/English as a Second Language (Current EB Students/EL) (TAPR) LAMAR M S (227901045) - AUSTIN ISD - TRAVIS COUNTY


Due to the cancellation of spring 2020 STAAR, 2021 and 2019 STAAR data are shown.

| | | | | | | | | | | | | | | | EB/EL | | | Monitored |
|------------------------------------|--------|-------|----------|--------|-----------|----------|-----------------|---------|---------|-------------|-------|----------|----------|----------|----------|-------|-----------|-----------|
| | | | | | Total | BE-Trans | | | | ALP | | ESL | | ALP | with | | Total | & |
| | School | | | | Bilingual | Early | BE-Trans | BE-Dual | BE-Dual | Bilingual | Total | Content- | ESL | | Parental | | | Former |
| | Year | State | District | Campus | Education | Exit | Late Exit | Two-Way | One-Way | (Exception) | ESL | Based | Pull-Out | (Waiver) | Denial | EB/EL | (Current) | EB/EL |
| At Approaches Grade Level or Above | 2021 | 73% | 77% | 69% | * | - | - | * | - | * | * | - | * | * | * | 74% | 17% | * |
| | 2019 | 81% | 80% | 83% | - | _ | - | - | - | | 25% | - | 25% | | * | | 29% | |
| At Meets Grade Level or Above | 2021 | 49% | 58% | 37% | * | _ | - | * | - | * | * | - | * | * | * | 41% | 0% | * |
| | 2019 | 55% | 60% | 59% | - | _ | - | - | - | | 5% | - | 5% | | * | | 10% | |





Texas Education Agency 2020-21 Graduation Profile (TAPR)



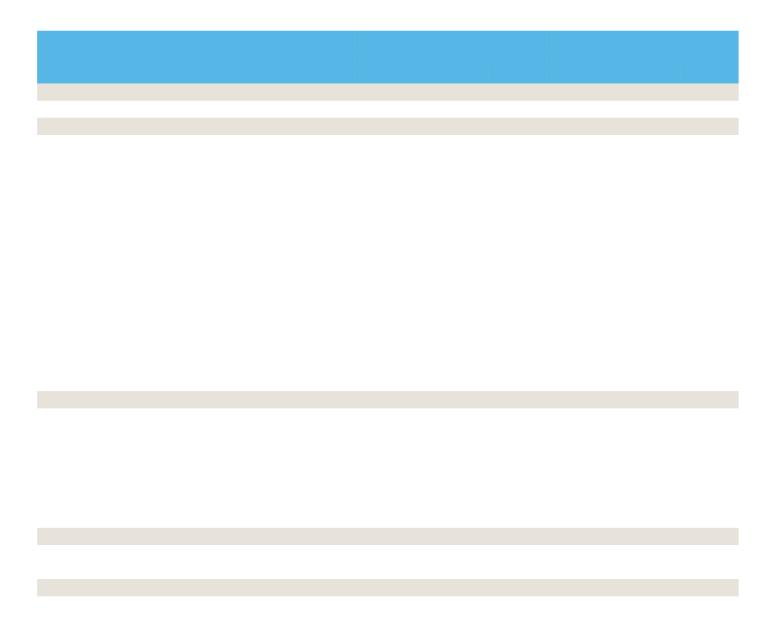
Texas Education Agency 2020-21 CCMR-Related Indicators (TAPR) LAMAR M S (227901045) - AUSTIN ISD - TRAVIS COUNTY

There is no data for this campus.

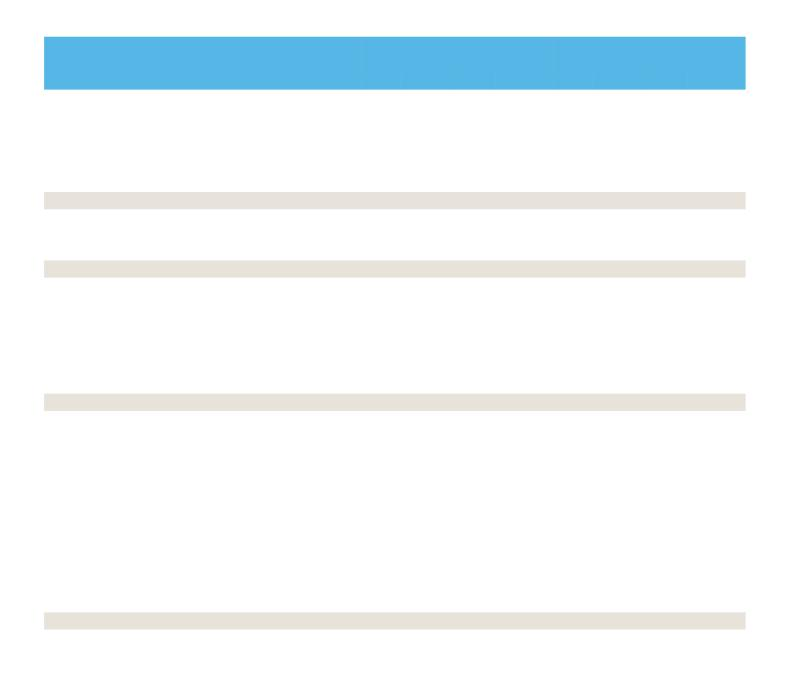
Texas Education Agency 2020-21 Other Postsecondary Indicators (TAPR) LAMAR M S (227901045) - AUSTIN ISD - TRAVIS COUNTY

There is no data for this campus.

Texas Education Agency



Texas Education Agency



Texas Education Agency 2020-21 Student Information (TAPR) LAMAR M S (227901045) - AUSTIN ISD - TRAVIS COUNTY

| | Non-Special Education Rates | | | Special Education Rates | | | |
|------------------------|--------------------------------|----------|-------|----------------------------|----------|-------|--|
| Student Information | Campus | District | State | Campus | District | State | |
| | | | | | | | |

Texas Education Agency 2020-21 Staff Information (TAPR) LAMAR M S (227901045) - AUSTIN ISD - TRAVIS COUNTY

| | Campus |
|---------------------|--------------------------------------|
| Staff Information | Count/Average Percent District State |
| | |
| Total Staff | 90.2 100.0% 100.0% 100.0% |
| | |
| Professional Staff: | 80.2 88.9% 64.7% 64.3% |

Texas Education Agency 2020-21 Staff Information (TAPR) LAMAR M S (227901045) - AUSTIN ISD - TRAVIS COUNTY

| | Campus | | | |
|-------------------|---------------|---------|----------|-------|
| Staff Information | Count/Average | Percent | District | State |
| | | | | |

Texas Education Agency 2020-21 Staff Information (TAPR) LAMAR M S (227901045) - AUSTIN ISD - TRAVIS COUNTY

- Indicates there are no students in the group.
- * Indicates results are masked due to small numbers to protect student confidentiality.
- ** When only one student disability or assessment group is masked, then the second smallest student disability or assessment group is masked regardless of size.

 n/a Indicates data reporting is not applicable for this group.
- ? Indicates that the data for this item were statistically improbable or were reported outside a reasonable range.

Link to: PEIMS Financial Standard Reports 2019-20 Financial Actual Report

(To open link in a new window, press the "Ctrl" key and click on the link.)