

This page is intentionally blank.



#### Texas Education Agency 2020-21 STAAR Performance (TAPR) BLAZIER EL (227901185) - AUSTIN ISD - TRAVIS COUNTY



## Texas Education Agency 2020-21 STAAR Performance (TAPR) BLAZIER EL (227901185) - AUSTIN ISD - TRAVIS COUNTY

Due to the cancellation of spring 2020 STAAR, 2021 and 2019 STAAR data are shown.					
School African American Pacific More Ed Year State District Campus American Hispanic White Indian Asian Islander Races					

# Texas Education Agency 2018-19 Progress (TAPR) BLAZIER EL (227901185) - AUSTIN ISD - TRAVIS COUNTY

#### Texas Education Agency 2020-21 Bilingual Education/English as a Second Language (Current EB Students/EL) (TAPR) BLAZIER EL (227901185) - AUSTIN ISD - TRAVIS COUNTY

Due to the cancellation of spring 2020 STAAR, 2021 and 2019 STAAR data are shown.

- \* Indicates results are masked due to small numbers to protect student confidentiality.
- Indicates there are no students in the group.

  Blank cell indicates there are no data available in the group.

#### Texas Education Agency 2020-21 Graduation Profile (TAPR) BLAZIER EL (227901185) - AUSTIN ISD - TRAVIS COUNTY

	Campus Count	Campus Percent		State Count
Graduates (2019-20 Annual Gradu	ıates)			
Total Graduates	-	-	4,530	360,220
By Ethnicity:				
African American	-	-	343	44,729
Hispanic	-	-	2,337	184,060
White	-	-	1,473	105,215
American Indian	-	-	6	1,226
Asian	-	-	241	17,126
Pacific Islander	-	-	4	557
Two or More Races	-	-	126	7,307
By Graduation Type:				
Minimum H.S. Program	-	-	35	1,512
Recommended H.S. Program/Distinguished Achievement Program	-	-	1	952
Foundation H.S. Program (No Endorsement)	-	-	353	49,535
Foundation H.S. Program (Endorsement)	-	-	125	15,689
Foundation H.S. Program (DLA)	-	-	4,016	292,532
Special Education Graduates	-	-	440	29,018
Economically Disadvantaged Graduates	-	-	1,836	187,187

Emergent Bilingual 85.131 J9 1 j D dTf 175.1 336.67 Td (Foundation H.S. Program (No Endorsement))Tj ET 0.808 0.855 0.894 rg 0.808 0.855 0.894 l

#### Texas Education Agency 2020-21 College, Career, and Military Readiness (CCMR) (TAPR) BLAZIER EL (227901185) - AUSTIN ISD - TRAVIS COUNTY

There is no data for this campus.

## Texas Education Agency 2020-21 CCMR-Related Indicators (TAPR) BLAZIER EL (227901185) - AUSTIN ISD - TRAVIS COUNTY

There is no data for this campus.

## Texas Education Agency 2020-21 Other Postsecondary Indicators (TAPR) BLAZIER EL (227901185) - AUSTIN ISD - TRAVIS COUNTY


There is no data for this campus.

#### Texas Education Agency 2020-21 Student Information (TAPR) BLAZIER EL (227901185) - AUSTIN ISD - TRAVIS COUNTY

	Non-Special Education Rates		Special Education		ation	
Student Information	Campus	District	State	Campus	District	State
Retention Rates by Grade:						
Kindergarten	0.0%	0.9%	1.4%	0.0%	2.2%	4.8%
Grade 1	0.9%	0.6%	1.9%	0.0%	2.1%	3.2%
Grade 2	0.0%	0.5%	1.0%	0.0%	0.5%	1.4%
Grade 3	0.0%	0.2%	0.5%	0.0%	0.2%	0.6%
Grade 4	0.0%	0.1%	0.3%	0.0%	0.6%	0.4%
Grade 5	0.0%	0.1%	0.2%	0.0%	0.5%	0.3%
Grade 6	-	0.0%	0.2%	-	0.0%	0.3%
Grade 7	-	0.2%	0.3%	-	0.0%	0.3%
Grade 8	-	0.0%	0.2%	-	0.0%	0.4%
Grade 9	-	2.3%	4.7%	-	6.9%	7.8%

Class Size Averages by Grade and Subject (Derived from teacher responsibility records):

Class Size Information	Campus	District	State
Elementary: Kindergarten	17.3	17.1	17.7
Grade 1	21.4	17.4	18.0
Grade 2	19.3	16.4	18.0
Grade 3			



## Texas Education Agency 2020-21 Staff Information (TAPR) BLAZIER EL (227901185) - AUSTIN ISD - TRAVIS COUNTY

	Campus			
Staff Information	Count/Average	Percent	District	State
Number of Students per Teacher	14.3	n/a	13.6	14.5

Staff Information	Campus	District	State
Experience of Campus Leadership:			
Average Years Experience of Principals	10.0	6.4	6.4
Average Years Experience of Principals with District	10.0	6.1	5.5
Average Years Experience of Assistant Principals	4.0	5.5	5.5
Average Years Experience of Assistant Principals with District	4.0	5.1	4.8
Average Years Experience of Teachers:	7.8	10.7	11.2
Average Years Experience of Teachers with District:	6.2	8.3	7.2
Average Teacher Salary by Years of Experience (regular d	uties only):		
Beginning Teachers	\$51,975	\$51,231	\$50,849
1-5 Years Experience	\$53,554	\$53,287	\$53,288
6-10 Years Experience	\$55,058	\$54,961	\$56,282
11-20 Years Experience	\$55,195	\$56,111	\$59,900
21-30 Years Experience	\$58,136	\$61,468	\$64,637
Over 30 Years Experience	-	\$70,749	\$69,974
Average Actual Salaries (regular duties only):			
Teachers	\$54,344	\$55,849	\$57,641
Professional Support	\$55,342	\$70,375	\$68,030
Campus Administration (School Leadership)	\$81,128	\$87,650	\$83,424
Instructional Staff Percent:	n/a	62.0%	64.6%
Contracted Instructional Staff (not incl. above)	0.0	12.0	E 721 4
Contracted Instructional Staff (not incl. above):	0.0	12.0	5,731.4

Campus	

#### Texas Education Agency 2020-21 Staff Information (TAPR) BLAZIER EL (227901185) - AUSTIN ISD - TRAVIS COUNTY

- Indicates there are no students in the group.
- \* Indicates results are masked due to small numbers to protect student confidentiality.
- \*\* When only one student disability or assessment group is masked, then the second smallest student disability or assessment group is masked regardless of size.

  n/a Indicates data reporting is not applicable for this group.
- ? Indicates that the data for this item were statistically improbable or were reported outside a reasonable range.

Link to: PEIMS Financial Standard Reports 2019-20 Financial Actual Report

(To open link in a new window, press the "Ctrl" key and click on the link.)