

## 2022-23 Texas Academic Performance Report (TAPR)

District Name: AUSTIN ISD

Campus Name: LAMAR MIDDLE

Campus Number: 227901045





				LAN	23 STA	<u>AR</u> P	ation Age erformal AUSTIN IS	nce (		UNTY					
	School Year		District	Campus	Hispanic		American Indian	Asian		Two or More Races	Special Ed (Former)	ously	Non- Continu- ously Enrolled	Econ	EB EL (Current & Monitored)
At Meets Grade Level or Above	2023 2022	43% 43%			84% 71%			100%		92% 75%	*	84% 79%			
At Masters Grade Level	2023 2022	23% 27%			61% 46%	_		100%		75% 50%	*	60% 61%		47% 38%	
All Grades All Subjects															
At Approaches Grade Level or Above	2023	76%	74%	89%	80%	95%	63%	94%		94%	88%	89%	87%	70%	69%
	2022	74%	73%	87%	74%	94%	*	89%		91%	96%	87%	87%	64%	57%
At Meets Grade Level or Above	2023	49%	51%	71%	55%	80%	38%	85%			71%	71%	67%	43%	41%
At Masters (Strade: Section (1904))	2022	48%	50%	64%	46%	75%	*	79%	67%	68%	78%	64%	63%	33%	26%

# Texas Education Agency 2022-23 Progress (TAPR) LAMAR MIDDLE (227901045) - AUSTIN ISD - TRAVIS COUNTY

S	School Year	District	Campus	African American	Hispanic	White	American Indian	Pacific Islander	Ed	Ed	Continu- ously Enrolled	ously	Econ	EB/EL (Current & Monitored)
				School	<b>Progress</b>	- Annu	ıal							

## Texas Education Agency 2022-23 Bilingual Education/English as a Second Language (Current EB Students/EL) (TAPR) LAMAR MIDDLE (227901045) - AUSTIN ISD - TRAVIS COUNTY

۱											
ı					Total	BE-Trans				ALP	
ı	School									Bilingual	
ı	Year	State	District	Campus	Education	Exit	Late Exit	Two-Way	One-Way	(Exception)	ESL

# Texas Education Agency 2022-23 STAAR Participation (TAPR) LAMAR MIDDLE (227901045) - AUSTIN ISD - TRAVIS COUNTY

State District Campi	African us American Hispanic	American White Indian	Pacific Asian Islander	Two or More Races		

## Texas Education Agency 2022-23 Attendance, Graduation, and Dropout Rates (TAPR) LAMAR MIDDLE (227901045) - AUSTIN ISD - TRAVIS COUNTY

State District			

## Texas Education Agency 2022-23 Graduation Profile (TAPR) LAMAR MIDDLE (227901045) - AUSTIN ISD - TRAVIS COUNTY

			Campus		
		Count	Percent	Count	Count
	Graduates (2021-22 Annual Gradu	ıates)			
	Total Graduates	-	-	4,605	368,686
	By Ethnicity:				
	African American	-	-	306	45,227
	Hispanic	-	-	2,336	191,125
	White	_	_	1,567	103,171
	American Indian	-	-	7	1,159
18 <b>3737349</b> 4	Asian	-	-	228	18,794
	Pacific Islander	-	-	5	569
	Two or More Races	-	-	156	8,641
	By Graduation Type:				
	Minimum H.S. Program	-	-	1	433
	Recommended H.S. Program/Distinguished Achievement Program		_		

## Texas Education Agency 2022-23 College, Career, and Military Readiness (CCMR) (TAPR) LAMAR MIDDLE (227901045) - AUSTIN ISD - TRAVIS COUNTY

There is no data for this campus.

## Texas Education Agency


## Texas Education Agency 2022-23 Other Postsecondary Indicators (TAPR) LAMAR MIDDLE (227901045) - AUSTIN ISD - TRAVIS COUNTY

There is no data for this campus.

## Texas Education Agency 2022-23 Student Information (TAPR) LAMAR MIDDLE (227901045) - AUSTIN ISD - TRAVIS COUNTY

Mambarahin	
Membership	

## Texas Education Agency 2022-23 Student Information (TAPR)



# Texas Education Agency 2022-23 Staff Information (TAPR) LAMAR MIDDLE (227901045) - AUSTIN ISD - TRAVIS COUNTY

	Campus	
Staff Information	Count/Average	
	ocument or age	

## Texas Education Agency 2022-23 Staff Information (TAPR) LAMAR MIDDLE (227901045) - AUSTIN ISD - TRAVIS COUNTY

	Campı	Campus		
Staff Information	Count/Average	e Percent	District	State
Number of Students per Teacher	20.	1 n/a	16.5	14.8

Staff Information	Campus	District	Statere B*1808 0.812 0.824 rg 0.808 0.812 0.82
Experience of Campus Leadership:			
Average Years Experience of Principals	3.0	5.4	6.1
Average Years Experience of Principals with District	3.0		5.3
Average Years Experience of Assistant Principals	§.joff Information		

Staff Information

